Michigan Department of Health and Human Services Compliance Report Year Ended September 30, 2020



Michigan Department of Health and Human Services Compliance Report Year Ended September 30, 2020

Contents

| Independent Accountant's Report | 3 |
|---|-------|
| Independent Accountant's Report on Compliance With Requirements Applicable to Medicaid and General Fund Programs and Report on Internal Control Over Compliance in Accordance With Community Mental Health Compliance Examination Guidelines Issued by the Michigan Department of Health and Human Services | 4-5 |
| Examined Financial Status Report - All Non-Medicaid | 7-14 |
| Examined Financial Status Report - All Non-Medicaid - Supplemental | 16-18 |
| Examined Financial Status Report - All Non-Medicaid Direct Care Wage - Supplemental | 20 |
| Examined Contract Reconciliation and Cash Settlement - General Fund | 22 |
| Examined General Fund Contract Settlement Worksheet | 24 |
| Schedule of Findings and Questioned Costs | 26 |



Tel: 269-382-0170 Fax: 269-345-1666 www.bdo.com

Independent Accountant's Report

Board of Directors Genesee Health System Flint, Michigan

We have examined the accompanying financial status report - all Non-Medicaid, contract reconciliation and cash settlement - General Fund and General Fund Contract Settlement Worksheet (FSRs) of Genesee Health System as of and for the year ended September 30, 2020 for compliance with the specified requirements described in the Michigan Department of Health and Human Services' Community Mental Health (CMH) Compliance Examination Guidelines. The FSRs are the responsibility of management of Genesee Health System. Our responsibility is to express an opinion on Genesee Health System's compliance based upon our examination.

Our examination was conducted in accordance with attestation standards established by the American Institute of Certified Public Accountants and, accordingly, included examining, on a test basis, evidence about Genesee Health System's compliance with those requirements and performing such other procedures as we considered necessary in the circumstances. We believe that our examination provides a reasonable basis for our opinion.

In our opinion, the FSRs prepared by Genesee Health System complied, in all material respects, with the aforementioned requirements as of and for the year ended September 30, 2020.

This report is intended solely for the information and use of the Board of Genesee Health System, management and the Michigan Department of Health and Human Services, and is not intended to be and should not be used by anyone other than these specified parties.

BDO USA, LLP

June 21, 2021



Tel: 269-382-0170 Fax: 269-345-1666 www.bdo.com

Independent Accountant's Report on Compliance With Requirements Applicable to Medicaid and General Fund Programs and Report on Internal Control Over Compliance in Accordance With Community Mental Health Compliance Examination Guidelines Issued by the Michigan Department of Health and Human Services

Board of Directors Genesee Health System Flint, Michigan

Report on Compliance for Medicaid and General Fund Programs

We have examined the compliance of Genesee Health System with the specified requirements described in *Community Mental Health Compliance Examination Guidelines*, issued by the Michigan Department of Health and Human Services (MDHHS), that are applicable to its Medicaid and General Fund Programs for the year ended September 30, 2020.

Management's Responsibility

Management of Genesee Health System is responsible for compliance with these requirements.

Accountant's Responsibility

Our responsibility is to express an opinion on Genesee Health System's compliance based on our examination. Our examination was conducted in accordance with attestation standards established by the American Institute of Certified Public Accountants and, accordingly, included examining, on a test basis, evidence supporting Genesee Health System's compliance with specified requirements based on specified criteria established by MDHHS and performing such other procedures as we considered necessary in the circumstances.

We believe that our examination provides a reasonable basis for our opinion. Our examination does not provide a legal determination on Genesee Health System's compliance with those requirements.

Opinion on Compliance for Medicaid and General Fund Programs

In our opinion, Genesee Health System complied, in all material respects, with the specified requirements referred to above that are applicable to its Medicaid and General Fund Programs for the year ended September 30, 2020.

Report on Internal Control Over Compliance

Management of Genesee Health System is responsible for establishing and maintaining effective internal control over compliance with the requirements of laws, regulations and contracts applicable to its Medicaid and General Fund Programs. In planning and performing our examination, we considered Genesee Health System's internal control over compliance with the requirements that could have a direct and material effect on its Medicaid and General Fund Programs in order to determine our examination procedures for the purpose of expressing our opinion on compliance, but not for the purpose of expressing an opinion on the effectiveness of internal control over compliance. Accordingly, we do not express an opinion on the effectiveness of Genesee Health System's internal control over compliance.

A deficiency in internal control over compliance exists when the design or operation of a control does not allow management or employees, in the normal course of performing their assigned functions, to prevent, or detect and correct, noncompliance with a type of compliance requirement of the Medicaid or General Fund Programs on a timely basis. A material weakness in internal control over compliance is a deficiency or combination of deficiencies in internal control over compliance such that there is a reasonable possibility that material noncompliance with a compliance requirement of the Medicaid or General Fund Programs will not be prevented, or detected and corrected, on a timely basis. A significant deficiency in internal control over compliance is a deficiency, or a combination of deficiencies, in internal control over compliance with a type of compliance requirement of the Medicaid or General Fund Programs that is less severe than a material weakness in internal control over compliance, yet important enough to merit attention by those charged with governance.

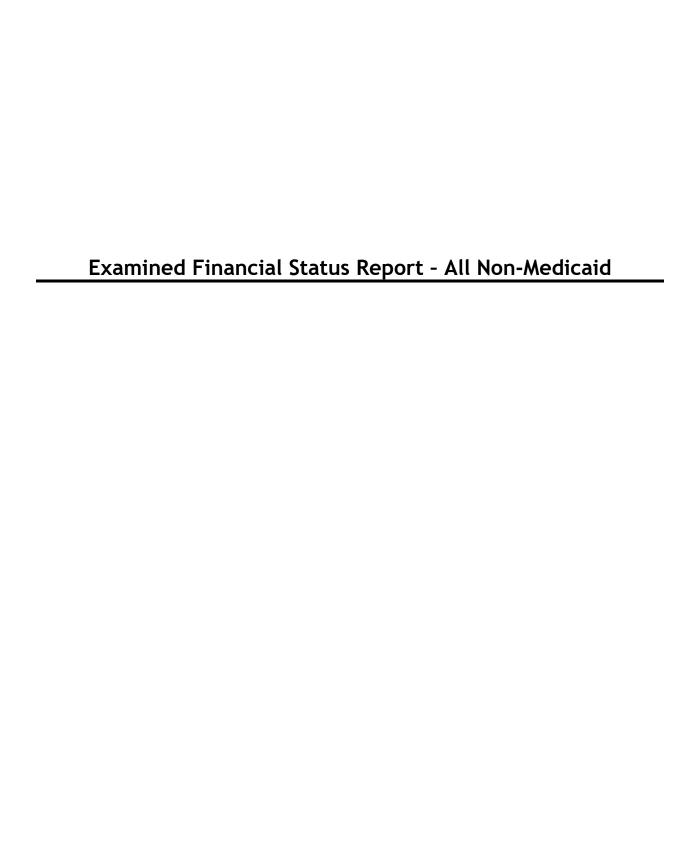
Our consideration of internal control over compliance was for the limited purpose described in the first paragraph of this section and was not designed to identify all deficiencies in internal control over compliance that might be material weaknesses or significant deficiencies. We did not identify any deficiencies in internal control over compliance that we consider to be material weaknesses. However, material weaknesses may exist that have not been identified.

Purpose of this Report

The purpose of this report on internal control over compliance is solely to describe the scope of our testing of internal control over compliance and the results of that testing based on the requirements of the *Community Mental Health Compliance Examination Guidelines*, issued by the Michigan Department of Health and Human Services. Accordingly, this report is not suitable for any other purpose.

BDO USA, LLP

June 21, 2021



| | | • • • | | | |
|------|-----|--|----------|-------------|------------------------|
| | | 1 | | EXAMINATION | |
| | | | REPORTED | ADJUSTMENTS | EXAMINED TOTALS |
| Α | | MEDICAID SERVICES - Summary From FSR - Medicaid (incl Direct Care Wage) | | | |
| Α | 190 | | - | | |
| Α | 290 | TOTAL EXPENDITURE | - | | |
| Α | 295 | NET MEDICAID SERVICES SURPLUS (DEFICIT) | - | | |
| Α | | Total Redirected Funds | - | | |
| Α | | BALANCE MEDICAID SERVICES (A 400 + A 401) | - | | |
| | | , | | | • |
| | | | | | |
| | | | | | |
| AE | | OPIOID HEALTH HOME SERVICES - Summary From FSR - Opioid Health Home Services | | | |
| AE | 100 | TOTAL REVENUE | | | |
| AE | | TOTAL EXPENDITURE | - | | |
| | | NET SURPLUS (DEFICIT) | | | |
| AE | | Total Redirected Funds | - | | |
| AE | | BALANCE OPIOID HEALTH HOME SERVICES | - | | |
| AE | 400 | BALANCE OPIOID HEALTH HOME SERVICES | - | | |
| | | | | | |
| AG | | HEALTH HOME SERVICES - Summary From FSR - Health Home Services | | | |
| AG | 190 | TOTAL REVENUE | - | | |
| AG | | TOTAL EXPENDITURE | - | | |
| AG | | NET HEALTH HOME SERVICES SURPLUS (DEFICIT) | - | | |
| AG | | Total Redirected Funds | - | | |
| AG | | BALANCE HEALTH HOME SERVICES | | | |
| 7.0 | 100 | DALLAND HERE HAVE DELIVED | | | |
| | | | | | _ |
| Al | | HEALTHY MICHIGAN SERVICES - Summary From FSR - Healthy Michigan (incl Direct Care Wage) | | | |
| Al | | TOTAL REVENUE | - | | |
| ΑI | | TOTAL EXPENDITURE | - | | |
| Al | 295 | NET HEALTHY MICHIGAN SERVICES SURPLUS (DEFICIT) | - | | |
| Al | | Total Redirected Funds | - | | |
| Al | 400 | BALANCE HEALTHY MICHIGAN SERVICES (AI 400 + AI 401) | - | | |
| | | | | | |
| A 14 | | AND THE PROPERTY OF THE PROPER | | | |
| AK | 400 | MI HEALTH LINK SERVICES - Summary From FSR - MI Health Link | | | |
| AK | | TOTAL REVENUE | - | | |
| AK | | TOTAL EXPENDITURE | - | | |
| AK | | NET MI HEALTH LINK SERVICES SURPLUS (DEFICIT) | - | | |
| AK | | Total Redirected Funds | - | | |
| AK | 400 | BALANCE MI HEALTH LINK SERVICES | - | | |
| | | | | | |
| RES | | RESTRICTED FUND BALANCE ACTIVITY | | | |
| RES | 180 | | - | | |
| RES | | TOTAL REVENUE (Deposits) | - | | |
| RES | | TOTAL EXPENDITURE (PBIP & SUD NON-MEDICAID only) | - | | |
| RES | | Total Redirected Funds | - | | |
| RES | | BALANCE RESTRICTED FUND | | | |
| KES | 400 | PACAROL REGISTED FORD | | | |

| | | | 1 | | EXAMINATION | |
|---|------------|---|-----------------------|------------|-------------|-----------------|
| | | | | REPORTED | ADJUSTMENTS | EXAMINED TOTALS |
| В | | GENERAL FUND | | | | |
| В | 100 | - | | 0.077.400 | | 0.077.400 |
| В | 101 | CMH Operations | | 3,877,163 | | 3,877,163 |
| В | 120 121 | Subtotal - Current Period General Fund Revenue 1st & 3rd Party Collections (Not in Section 226a Funds) 100% Services | | 3,877,163 | - | 3,877,163 |
| В | 121 | 1st & 3rd Party Collections (Not in Section 226a Funds) 100% Services 1st & 3rd Party Collections (Not in Section 226a Funds) 90% Services | | | | - |
| В | 123 | Prior Year GF Carry Forward | | 91.101 | | 91.101 |
| В | 140 | / | | 91,101 | | 91,101 |
| В | 190 | TOTAL REVENUE | | 3,968,264 | - | 3,968,264 |
| В | 200 | EXPENDITURE | | 3,300,204 | | 3,300,204 |
| В | 201 | 100% MDHHS Matchable Services / Costs | | 5,600 | | 5,600 |
| В | 202 | 100% MDHHS Matchable Services Based on CMHSP Local Match Cap | | - | - | - |
| В | 203 | 90% MDHHS Matchable Services / Costs - REPORTED | 5,841,802 | | | |
| В | | 90% MDHHS Matchable Services / Costs - EXAMINATION ADJUSTMENTS | -,, | | | |
| В | | 90% MDHHS Matchable Services / Costs - EXAMINED TOTAL | \$ 5.841.802 | 5.257.622 | - | 5,257,622 |
| В | 290 | TOTAL EXPENDITURE | -,- , | 5,263,222 | - | 5,263,222 |
| В | 295 | NET GENERAL FUND SURPLUS (DEFICIT) | (1,294,958) | - | (1,294,958) | |
| В | 300 | Redirected Funds (To) From | | | | |
| В | 301 | (TO) Medicaid - Redirected for Unfunded Medicaid Costs - A331 (PIHP use only) | | - | | |
| В | 301.1 | (TO) Healthy Michigan - Redirected for Unfunded Healthy Michigan Costs - Al331 (PIHP us | se only) | - | | |
| В | 301.3 | (TO) Opioid Health Home Services - Redirected for Unfunded Opioid Health Home Services | AE331 (PIHP use only) | - | | |
| В | 301.4 | (TO) Health Home Services - Redirected for Unfunded Health Home Services AG331 (PIH | | | | |
| В | 301.5 | (TO) MI Health Link - Redirected for Unfunded MI Health Link Costs - AK331 (PIHP use or | nly) | • | | |
| В | 304 | (TO) Targeted Case Management - D301 | | (88,269) | - | (88,269) |
| В | 309 | (TO) Allowable GF Cost of Injectable Medications - G301 | | - | - | - |
| В | 310 | (TO) PIHP to Affiliate Medicaid Services Contracts - I304 | | - | - | - |
| В | 310.2 | (TO) PIHP to Affiliate Opioid Health Home Services Contracts - IB304 | | - | - | - |
| В | 310.3 | (TO) PIHP to Affiliate Health Home Services Contracts - IC304 | | - | - | - |
| В | 310.4 | (TO) PIHP to Affiliate MI Health Link Services Contracts - ID304 | | - | - | - |
| В | 312 | (TO) CMHSP to CMHSP Earned Contracts - J305 (explain - section Q) | | - | - | - |
| В | 313 | FROM CMHSP to CMHSP Earned Contracts - J302 | | | - | |
| В | 314 | FROM Non-MDHHS Earned Contracts - K302 | | | | - |
| В | 330 | Subtotal Redirected Funds rows 301 - 314 | | (88,269) | - | (88,269) |
| В | 331 | FROM Local Funds - M302 | | 1,383,227 | | 1,383,227 |
| В | 332 | FROM Risk Corridor - N303 | | 1 00 1 050 | | - |
| В | 390 | | | 1,294,958 | - | 1,294,958 |
| В | 400 | BALANCE GENERAL FUND (cannot be < 0) | | - | - | - |

| | | | | EVAMINATION | |
|------------------|------------|---|----------|-------------|-----------------|
| | | | | EXAMINATION | |
| | | | REPORTED | ADJUSTMENTS | EXAMINED TOTALS |
| OTHE | R GF C | CONTRACTUAL OBLIGATIONS | | | |
| | | | | • | • |
| С | | INTENTIONALLY LEFT BLANK | | | |
| C | 100 | | | | |
| C | 170 | | | | |
| C | 180 | | | | |
| C | 190 | | _ | | |
| C | 290 | | - | | |
| C | 295 | NET SURPLUS (DEFICIT) | | | |
| c | 300 | Redirected Funds (To) From | - | | |
| C | 301 | Redirected Funds (10) From | | | |
| č | 302 | | | | |
| č | 390 | Total Redirected Funds | _ | | |
| C | | BALANCE (cannot be < 0) | <u> </u> | | |
| <u> </u> | 400 | BALANCE (Calliot be 1) | - | l | |
| | | | | | |
| FEE F | OR SE | RVICE MEDICAID | | | |
| | | | | • | |
| D | | TARGETED CASE MANAGEMENT - (GHS Only) | | | |
| D | 190 | 1 7/ | 8,361 | | 8,361 |
| D | 290 | | 96,630 | | 96,630 |
| D | | | (88,269) | - | (88,269) |
| D | 295 300 | | (00,209) | - | (00,209) |
| D | 301 | FROM General Fund - B304 | 88,269 | | 88,269 |
| D | 302 | FROM Local Funds - M304 | 00,209 | | - |
| D | 303 | | - | - | - |
| D | 304 | | - | - | _ |
| | 390 | | 88,269 | - | 88,269 |
| | | BALANCE TARGETED CASE MANAGEMENT (GHS Only) (must = 0) | - | - | - 00,209 |
| <u> </u> | 400 | BALANCE TARGETED CASE MANAGEMENT (GRS Offic) (Indict = 0) | _ | | |
| | | | | | |
| Е | | INTENTIONALLY LEFT BLANK | | | |
| Е | 100 | REVENUE | | | |
| Е | 101 | | | | |
| Е | 102 | | | | |
| Е | 190 | | - | | |
| Е | 200 | EXPENDITURE | | | |
| Е | 201 | | | | |
| Е | 202 | | | | |
| Е | 203 | | | | |
| Е | 204 | | | | |
| E | 290 | | - | | |
| E | 295 | NET (DEFICIT) | - | | |
| E | 300 | | | | |
| E | 301 | FROM General Fund - B305 | | | |
| E | 302 | FROM Local Funds - M305 | | | |
| E | 303 | | | | |
| E | 304 | | | | |
| E | 390 | | - | | |
| Е | 400 | BALANCE (must = 0) | - | j | |

| . or the real indea september 55, is | | | |
|--|---|-------------|------------------------|
| | | | |
| | | EXAMINATION | |
| | REPORTED | ADJUSTMENTS | EXAMINED TOTALS |
| F INTENTIONALLY LEFT BLANK | | | |
| F 190 Revenue | | | |
| F 290 Expenditure | | | |
| F 295 NET (cannot be > 0) | - | | |
| F 300 Redirected Funds (To) From | | | |
| F 301 FROM General Fund - B308 | | | |
| F 302 FROM Local Funds - M308 | | | |
| F 303 FROM Activity not otherwise reported - O301 | | | |
| F 390 Total Redirected Funds | - | | |
| F 400 BALANCE (must = 0) | - | | |
| | | | |
| G INJECTABLE MEDICATIONS | | | |
| G 190 Revenue | | | - |
| G 290 Expenditure | | | |
| G 295 NET INJECTABLE MEDICATIONS (cannot be > 0) | - | | - |
| G 300 Redirected Funds (To) From | | | |
| G 301 FROM General Fund - B309 | | | _ |
| G 302 FROM Local Funds - M309 | | | - |
| G 390 Total Redirected Funds | - | | - |
| G 400 BALANCE INJECTABLE MEDICATIONS (must = 0) | - | | |
| 400 PACANGE INSECTABLE INCEDIOR TIONS (ITEMS = 0) | - | - | - |
| | | | |
| OTHER FUNDING | | | |
| | | | |
| H MDHHS EARNED CONTRACTS | | | |
| H 100 REVENUE | 1 | | |
| H 101 Comprehensive Services for Behavioral Health | 1,024,479 | | |
| H 102 Housing and Homeless Services | - 1,0= 1,11 | | |
| H 103 Pilot Programs for Juvenile Justice Diversion | | | |
| H 104 Mental Health Diversion Council | _ | | |
| H 105 Projects for Assistance in Transition from Homelessness | _ | | |
| H 106 Regional Perinatal Collaborative | _ | | |
| H 107 Substance Abuse & Mental Health COVID-19 Grant Program | 104.777 | | |
| H 108 Coronavirus (COVID-2019) Community Mental Health Support Program | 206,292 | | |
| H 150 Other MDHHS Earned Contracts (describe): | 6,486 | | |
| H 151 Other MDHHS Earned Contracts (describe): | - | | |
| H 190 TOTAL REVENUE | 1,342,034 | | |
| H 200 EXPENDITURE | , | | |
| H 201 Comprehensive Services for Behavioral Health | 1,024,479 | | |
| H 202 Housing and Homeless Services | -,==1,110 | | |
| H 203 Pilot Programs for Juvenile Justice Diversion | - | | |
| H 204 Mental Health Diversion Council | _ | | |
| H 205 Projects for Assistance in Transition from Homelessness | - | | |
| H 206 Regional Perinatal Collaborative | - | | |
| H 207 Substance Abuse & Mental Health COVID-19 Grant Program | 104,777 | | |
| H 208 Coronavirus (COVID-2019) Community Mental Health Support Program | 206,292 | | |
| H 250 Other MDHHS Earned Contracts (describe): | 6,486 | | |
| H 251 Other MDHHS Earned Contracts (describe): | | | |
| H 290 TOTAL EXPENDITURE | 1,342,034 | | |
| H 400 BALANCE MDHHS EARNED CONTRACTS (cannot be < 0) | - | | |
| | | | |

| | | | | EXAMINATION | |
|-------|-----|---|-------------|-------------|-----------------|
| | | | REPORTED | ADJUSTMENTS | EXAMINED TOTALS |
| I | | PIHP to AFFILIATE MEDICAID SERVICES CONTRACTS - CMHSP USE ONLY | | | |
| | 100 | REVENUE | | | |
| | 101 | Revenue - from PIHP Medicaid (incl Direct Care Wage) | 141,238,311 | | 141,238,311 |
| I | 104 | Revenue - from PIHP Healthy Michigan Plan (incl Direct Care Wage) | 12,902,456 | | 12,902,456 |
| I | 122 | 1st & 3rd Party Collections - Medicare/Medicaid Consumers - Affiliate | 243,001 | | 243,001 |
| | 123 | 1st & 3rd Party Collections - Healthy Michigan Plan Consumers - Affiliate | | | - |
| I | 190 | | 154,383,768 | - | 154,383,768 |
| I | 201 | Expenditure - Medicaid (incl Direct Care Wage) | 141,481,312 | | |
| | 202 | Expenditure - Healthy Michigan Plan (incl Direct Care Wage) | 12,902,456 | | |
| | 203 | Expenditure - MI Health Link (Medicaid) Services (incl Direct Care Wage) | - | | |
| П | 290 | TOTAL EXPENDITURE | 154,383,768 | | |
| | 295 | NET PIHP to AFFILIATE MEDICAID SERVICES CONTRACTS SURPLUS (DEFICIT) | - | | |
| | 300 | Redirected Funds (To) From | | | |
| | 301 | (TO) CMHSP to CMHSP Earned Contracts - J306 | - | - | - |
| | 302 | FROM CMHSP to CMHSP Earned Contracts - J303 | | | - |
| | 303 | FROM Non-MDHHS Earned Contracts - K303 | | | - |
| П | 304 | FROM General Fund - B310 | | | - |
| | 306 | FROM Local Funds - M309.1 | | | - |
| | 390 | Total Redirected Funds | - | - | - |
| | 400 | BALANCE PIHP to AFFILIATE MEDICAID SERVICES CONTRACTS (must = 0) | - | - | - |
| | | | • | | |
| | | | | | |
| IA | | INTENTIONALLY LEFT BLANK | | | |
| IA | 100 | | | | |
| IA | 101 | | | | |
| IA | 122 | | | | |
| IA | 190 | | - | | |
| IA | 200 | | | | |
| IA | 201 | | | | |
| IA | 202 | , | | | |
| IA | 290 | | - | | |
| IA | 295 | | - | | |
| IA | 300 | | | | |
| IA | 301 | (TO) CMHSP to CMHSP Earned Contracts - J306.2 | - | | |
| IA | 302 | FROM CMHSP to CMHSP Earned Contracts - J303.2 | | | |
| IA | 303 | FROM Non-MDHHS Earned Contracts - K303.2 | | | |
| IA | 304 | | | | |
| IA | 305 | , | | | |
| IA | 306 | | | | |
| IA | 390 | | - | | |
| IA | 400 | BALANCE PIHP to AFFILIATE SERVICES CONTRACTS (must = 0) | - | | |
| | | | | | |
| IB | | PIHP to AFFILIATE OPIOID HEALTH HOME SERVICES CONTRACTS - CMHSP USE ONLY | | | |
| IB | 190 | | | | |
| IB | 290 | | | | - |
| IB | 295 | | - | | - |
| IB | 300 | , | | | |
| IB | 304 | FROM General Fund - B310.2 | | | _ |
| IB | 306 | | | | - |
| IB | 390 | | | | - |
| IB IB | | BALANCE PIHP to AFFILIATE OPIOID HEALTH HOME SERVICES CONTRACTS (cannot be < 0) | - | | - |
| יט | +00 | DALANGE I III GALLELATE OF IOID HEALTH HOME GENTIOES CONTINACTO (CAMIOU DE 10) | - | - | - |

| C PRIP to AFFILIATE HEALTH HOME SERVICES CONTRACTS . CMMSP USE ONLY | - 1 , | | | |
|--|--|----------|---|-----------------|
| C 190 Revenue - Medical Health Home Services - Ton PHPP | | REPORTED | | EXAMINED TOTALS |
| C 200 Expenditure - Medical Health Home Services CONTRACTS SURPLUS (DEFICIT) | IC PIHP to AFFILIATE HEALTH HOME SERVICES CONTRACTS - CMHSP USE ONLY | | | |
| C 205 NET PIPIP to AFFILIATE HEALTH HOME SERVICES CONTRACTS SURPLUS (DEFICIT) | IC 190 Revenue - Medicaid Health Home Services - from PIHP | | | - |
| C 300 Redirected Funds (To) From | IC 290 Expenditure - Medicaid Health Home Services | | | - |
| IC 304 FROM Ceneral Fund - B310.3 | IC 295 NET PIHP to AFFILIATE HEALTH HOME SERVICES CONTRACTS SURPLUS (DEFICIT) | - | - | - |
| C 306 FROM Local Funds - M309.4 | IC 300 Redirected Funds (To) From | | | |
| C 390 Total Redirected Funds | IC 304 FROM General Fund - B310.3 | | | - |
| 10 PIUP 10 AFFILIATE MI HEALTH HOME SERVICES CONTRACTS (cannot be < 0) | IC 306 FROM Local Funds - M309.4 | | | - |
| ID | IC 390 Total Redirected Funds | - | - | - |
| Di | IC 400 BALANCE PIHP to AFFILIATE HEALTH HOME SERVICES CONTRACTS (cannot be < 0) | - | - | - |
| Di | | • | | |
| Di | In Invited the second of the s | | | |
| 10 101 Revenue - MI Health Link - from PIHP | | | | |
| To 122 | | | | |
| 10 190 TOTAL REVENUE | | | | - |
| ID 200 EXPENDITURE | | | | - |
| D 201 Expenditure | | - | - | - |
| D 202 Intentionally left blank | | | | |
| D 290 TOTAL EXPENDITURE | | | | - |
| D 295 NET PIHP to AFFILIATE MI HEALTH LINK SERVICES CONTRACTS SURPLUS (DEFICIT) | | | | |
| D 300 Redirected Funds (To) From | | | - | - |
| D 301 (TO) CMHSP to CMHSP Earned Contracts - J306.3 - | | - | - | - |
| D 302 FROM CMHSP to CMHSP Earned Contracts - \(\) x303.3 | | | | |
| ID 303 FROM Non-MDHHS Earned Contracts - K303.3 - ID 304 FROM General Fund - B310.4 - ID 306 FROM Local Funds - M309.5 - ID 307 Total Redirected Funds - ID 400 BALANCE PIHP to AFFILIATE MI HEALTH LINK SERVICES CONTRACTS (must = 0) - ID CMHSP to CMHSP EARNED CONTRACTS J 190 Revenue 95,724 95,724 J 290 Expenditure 95,724 95,724 J 295 NET CMHSP to CMHSP EARNED CONTRACTS SURPLUS (DEFICIT) - J 301 Redirected Funds (To) From J 301 (To) Medicaid Services - A302 (PIHP use only) - J 301 (To) Health Link - AK302 (PIHP use only) - J 303 (To) General Fund - B313 - J 303 (To) General Fund - B313 - J 303 (To) PIHP to Affiliate Medicaid Services Contracts - ID302 - J 303 (To) Targeted Case Management - D304 - J 304 FROM Medicaid Services - A301 (PIHP use only) - J 304 FROM Medicaid Services - A3031 (PIHP use only) - J 305 FROM Medicaid Services - A3031 (PIHP use only) - J 306 FROM Medicaid Services - A3031 (PIHP use only) - J 307 (To) From - J 308 FROM Medicaid Services - A3031 (PIHP use only) - J 309 FROM Medicaid Services - A3031 (PIHP use only) - J 304 FROM Health Link - AK301 (PIHP use only) - J 305 FROM Mellerity Michigan - A1301 (PIHP use only) - J 306 FROM PIHP to Affiliate Medicaid Services Contracts - ID301 - J 306 FROM PIHP to Millerith Link Services Contracts - ID301 - J 307 FROM Local Funds - M310 - J 308 FROM PIHP to Millerith Link Services Contracts - ID301 - J 307 FROM Local Funds - M310 - J 308 FROM PIHP to Millerith Link Services Contracts - ID301 - J 309 FROM DIHP to Millerith Link Services Contracts - ID301 - J 307 FROM Local Funds - M310 - | | - | - | |
| ID 304 FROM General Fund - B310.4 | | | | |
| ID 306 FROM Local Funds - M309.5 | | | | |
| ID 390 Total Redirected Funds | | | | |
| D 400 BALANCE PIHP to AFFILIATE MI HEALTH LINK SERVICES CONTRACTS (must = 0) - | | | | |
| J CMHSP to CMHSP EARNED CONTRACTS 95,724 95,724 95,724 95,724 J 290 Expenditure 95,724 95,724 95,724 J 295 Expenditure 95,724 95,724 J 295,724 J 295 Expenditure 95,724 95,724 J 295,724 J 295 NET CMHSP to CMHSP EARNED CONTRACTS SURPLUS (DEFICIT) | | - | - | |
| J 190 Revenue 95,724 | ID 400 BALANCE PINP to AFFILIATE WITHEALTH LINK SERVICES CONTRACTS (MUST = 0) | - | - | - |
| J 190 Revenue 95,724 | | | | |
| J 290 Expenditure 95,724 95,724 95,724 J 295 NET CMHSP to CMHSP EARNED CONTRACTS SURPLUS (DEFICIT) | J CMHSP to CMHSP EARNED CONTRACTS | | | |
| J 295 NET CMHSP to CMHSP EARNED CONTRACTS SURPLUS (DEFICIT) | J 190 Revenue | 95,724 | | 95,724 |
| J 300 Redirected Funds (To) From | J 290 Expenditure | 95,724 | | 95,724 |
| J 300 Redirected Funds (To) From | J 295 NET CMHSP to CMHSP EARNED CONTRACTS SURPLUS (DEFICIT) | - | - | - |
| J 301.1 (TO) Healthy Michigan - Al302 (PIHP use only) - J 301.3 (TO) MI Health Link - AK302 (PIHP use only) - J 302 (TO) General Fund - B313 - - J 303 (TO) PIHP to Affiliate Medicaid Services Contracts - ID302 - - - J 303.4 (TO) Targeted Case Management - D304 - - - - J 304 FROM Medicaid Services - A301 (PIHP use only) - - - - J 304.1 FROM Healthy Michigan - Al301 (PIHP use only) - | | | | |
| J 301.3 (TO) MI Health Link - AK302 (PIHP use only) - <td< td=""><td>J 301 (TO) Medicaid Services - A302 (PIHP use only)</td><td>-</td><td></td><td></td></td<> | J 301 (TO) Medicaid Services - A302 (PIHP use only) | - | | |
| J 302 (TO) General Fund - B313 - - - J 303 (TO) PIHP to Affiliate Mel Health Link Services Contracts - ID302 - - - J 303.4 (TO) Targeted Case Management - D304 - - - J 304 FROM Medicaid Services - A301 (PIHP use only) - - - J 304.1 FROM Healthy Michigan - AI301 (PIHP use only) - - - - J 304.3 FROM MI Health Link - AK301 (PIHP use only) - | J 301.1 (TO) Healthy Michigan - Al302 (PIHP use only) | - | | |
| J 303 (TO) PIHP to Affiliate Medicaid Services Contracts - I302 | J 301.3 (TO) MI Health Link - AK302 (PIHP use only) | - | | |
| J 303.3 (TO) PIHP to Affiliate MI Health Link Services Contracts - ID302 - - - - J 303.4 (TO) Targeted Case Management - D304 - - - - J 304 FROM Medicaid Services - A301 (PIHP use only) - - - - J 304.1 FROM Healthy Michigan - AI301 (PIHP use only) - | J 302 (TO) General Fund - B313 | - | - | - |
| J 303.4 (TO) Targeted Case Management - D304 - - - J 304 FROM Medicaid Services - A301 (PIHP use only) - - J 304.1 FROM Healthy Michigan - Al301 (PIHP use only) - - J 304.3 FROM MI Health Link - AK301 (PIHP use only) - - J 304.4 FROM Targeted Case Management - D303 - - J 305 FROM General Fund - B312 - - J 306 FROM PIHP to Affiliate Medicaid Services Contracts - I301 - - J 306.3 FROM PIHP to MI Health Link Services Contracts - ID301 - - J 307 FROM Local Funds - M310 - - J 390 Total Redirected Funds - - - | J 303 (TO) PIHP to Affiliate Medicaid Services Contracts - I302 | - | - | - |
| J 304 FROM Medicaid Services - A301 (PIHP use only) - J 304.1 FROM Healthy Michigan - Al301 (PIHP use only) - J 304.3 FROM MI Health Link - AK301 (PIHP use only) - J 304.4 FROM Targeted Case Management - D303 - J 305 FROM General Fund - B312 - J 306 FROM PIHP to Affiliate Medicaid Services Contracts - I301 - J 306.3 FROM PIHP to MI Health Link Services Contracts - ID301 - J 307 FROM Local Funds - M310 - J 390 Total Redirected Funds - - | J 303.3 (TO) PIHP to Affiliate MI Health Link Services Contracts - ID302 | - | - | - |
| J 304.1 FROM Healthy Michigan - Al301 (PIHP use only) - J 304.3 FROM MI Health Link - AK301 (PIHP use only) - J 304.4 FROM Targeted Case Management - D303 - J 305 FROM General Fund - B312 - J 306 FROM PIHP to Affiliate Medicaid Services Contracts - I301 - J 306.3 FROM PIHP to MI Health Link Services Contracts - ID301 - J 307 FROM Local Funds - M310 - J 390 Total Redirected Funds - - | J 303.4 (TO) Targeted Case Management - D304 | - | - | - |
| J 304.3 FROM MI Health Link - AK301 (PiHP use only) - J 304.4 FROM Targeted Case Management - D303 - J 305 FROM General Fund - B312 - J 306 FROM PIHP to Affiliate Medicaid Services Contracts - I301 - J 306.3 FROM PIHP to MI Health Link Services Contracts - ID301 - J 307 FROM Local Funds - M310 - J 390 Total Redirected Funds - - | J 304 FROM Medicaid Services - A301 (PIHP use only) | | | - |
| J 304.4 FROM Targeted Case Management - D303 - J 305 FROM General Fund - B312 - J 306 FROM PIHP to Affiliate Medicaid Services Contracts - I301 - J 306.3 FROM PIHP to MI Health Link Services Contracts - ID301 - J 307 FROM Local Funds - M310 - J 390 Total Redirected Funds - - | J 304.1 FROM Healthy Michigan - Al301 (PIHP use only) | | | - |
| J 305 FROM General Fund - B312 - J 306 FROM PIHP to Affiliate Medicaid Services Contracts - I301 - J 306.3 FROM PIHP to MI Health Link Services Contracts - ID301 - J 307 FROM Local Funds - M310 - J 390 Total Redirected Funds - - | J 304.3 FROM MI Health Link - AK301 (PIHP use only) | | | - |
| J 306 FROM PIHP to Affiliate Medicaid Services Contracts - I301 - J 306.3 FROM PIHP to MI Health Link Services Contracts - ID301 - J 307 FROM Local Funds - M310 - J 390 Total Redirected Funds - - | | | | - |
| J 306.3 FROM PIHP to MI Health Link Services Contracts - ID301 - J 307 FROM Local Funds - M310 - J 390 Total Redirected Funds - - | | | | - |
| J 307 FROM Local Funds - M310 - J 390 Total Redirected Funds - - | J 306 FROM PIHP to Affiliate Medicaid Services Contracts - I301 | | | - |
| J 390 Total Redirected Funds | J 306.3 FROM PIHP to MI Health Link Services Contracts - ID301 | | | - |
| | J 307 FROM Local Funds - M310 | | | - |
| J 400 BALANCE CMHSP to CMHSP EARNED CONTRACTS (must = 0) | J 390 Total Redirected Funds | - | - | - |
| | J 400 BALANCE CMHSP to CMHSP EARNED CONTRACTS (must = 0) | - | - | - |

| , | | | |
|--|---|-------------------------|---|
| | REPORTED | EXAMINATION ADJUSTMENTS | EXAMINED TOTALS |
| K NON-MDHHS EARNED CONTRACTS | | | |
| K 190 Revenue | 3,286,271 | | 3,286,271 |
| K 290 Expenditure | 3,286,271 | | 3,286,271 |
| K 295 NET NON-MDHHS EARNED CONTRACTS SURPLUS (DEFICIT) | - | - | - |
| K 300 Redirected Funds (To) From K 301 (TO) Medicaid Services - A303 (PIHP use only) | _ | | |
| K 301.1 (TO) Medical services - A303 (PIHP use only) K 301.1 (TO) Healthy Michigan - A1303 (PIHP use only) | | | |
| K 301.3 (TO) MI Health Link - AK303 (PIHP use only) | _ | | |
| K 302 (TO) General Fund - B314 | - | - | - |
| K 303 (TO) PIHP to Affiliate Medicaid Services Contracts - I303 | - | - | - |
| K 303.3 (TO) PIHP to Affiliate MI Health Link Services Contracts - ID303 | - | - | - |
| K 304 (TO) Local Funds - M315 | - | - | - |
| K 305 FROM Local Funds - M311 | | | - |
| K 390 Total Redirected Funds K 400 BALANCE NON-MDHHS EARNED CONTRACTS (must = 0) | - | - | - |
| R 400 BALANCE NON-MDHIS EARNED CONTRACTS (Must = 0) | - | - | - |
| L INTENTIONALLY LEFT BLANK M I LOCAL FUNDS | | | |
| M 100 REVENUE | | | |
| M 101 County Appropriation for Mental Health | 2,000,000 | | 2,000,000 |
| M 102 County Appropriation for Substance Abuse - Non Public Act 2 Funds | | | - |
| M 103 Section 226 (a) Funds | 776,759 | - | 776,759 |
| M 104 Affiliate Local Contribution to State Medicaid Match Provided from CMHSP (PIHP only) | 75,089 | | 75,089 |
| M 105 Medicaid Fee for Service Adjuster Payments | | | - |
| M 106 Local Grants | 00.005 | | - |
| M 107 Interest | 63,965 | | 63,965 |
| M 108 Intentionally left blank M 109 SED Partner | | | - |
| M 109 SED Fattner M 110 All Other Local Funding | 55.765 | | 55.765 |
| M 111 Performance Bonus Incentive Pool (PBIP) Restricted Local Funding | 33,703 | | 35,765 |
| M 190 TOTAL REVENUE | 2,971,578 | - | 2.971.578 |
| M 200 EXPENDITURE | , | | , |
| M 201 GF 10% Local Match | 584,180 | - | 584,180 |
| M 202 Reported Local match cap amount | | | |
| Examination Adjustment Local match cap amount | | | |
| Examinted Total Local match cap amount \$ - | | | |
| M 203 GF Local Match Capped per MHC 330.1308 M 204 Local Cost for State Provided Services | 1,100,374 | - | 1,100,374 |
| M 205 Local Contribution to State Medicaid Match (CMHSP Contribution Only) | 1,100,374 | | 1,100,374 |
| M 206 Local Contribution to State Medicaid Match (CMMSP Continuoum Only) M 206 Local Contribution to State Medicaid Match on Behalf of Affiliate (PIHP Only) | | | - |
| M 207 Local Match to Grants and MDHHS Earned Contracts | | | - |
| M 208 Intentionally left blank | | | - |
| M 209 Interitorially Expenditures | | | - |
| M 290 LOCAL COMPLEXION OF THE CONTROL OF THE CONTRO | 1,684,554 | _ | 1,684,554 |
| M 295 NET LOCAL FUNDS SURPLUS (DEFICIT) | 1,287,024 | - | 1,287,024 |
| M 300 Redirected Funds (To) From | , , , , , | | |
| M 301 (TO) Medicaid Services - A332 (PIHP use only) | - | | |
| M 301.1 (TO) Healthy Michigan - Al332 (PIHP use only) | - | | |
| M 301.3 (TO) Opioid Health Home Services - AE332 (PIHP use only) | - | | |
| M 301.4 (TO) Health Home Services - AG332 (PIHP use only) | - | | |
| M 301.5 (TO) MI Health Link - AK332 (PIHP use only) M 302 (TO) General Fund - B331 | (1,383,227) | | (1,383,227) |
| M 302 (TO) General Fund - B331 M 304 (TO) Targeted Case Management - D302 | (1,363,221) | - | (1,363,227) |
| M 309 (TO) Injectable Medications - G302 M 309 (TO) Injectable Medications - G302 | - | - | |
| M 309.1 (TO) PIHP to Affiliate Medicaid Services Contracts - 1306 | - | - | - |
| M 309.3 (TO) PIHP to Affiliate Opioid Health Home Services Contracts - IB306 | - | - | - |
| M 309.4 (TO) PIHP to Affiliate Health Home Services Contracts - IC306 | - | - | - |
| M 309.5 (TO) PIHP to Affiliate MI Health Link Services Contracts - ID306 | - | - | - |
| M 310 (TO) CMHSP to CMHSP Earned Contracts - J307 | - | - | - |
| M 311 (TO) Non-MDHHS Earned Contracts - K305 | - | - | - |
| M 313 (TO) Activity Not Otherwise Reported - O302 | - | - | - |
| M 313.3 FROM MI Health Link (Medicare) - AK336 - (PIHP use only) M 315 FROM Non-MDHHS Earned Contracts - K304 | | | - |
| M 310 FROM NON-MORTHS Earned Contracts - N304 M 390 Total Redirected Funds | (1,383,227) | - | (1,383,227) |
| M 390 Total redirector units M 400 BALANCE LOCAL FUNDS | (96,203) | - | (96,203) |
| 1 | (50,205) | | (50,203) |

| | | REPORTED | EXAMINATION ADJUSTMENTS | EXAMINED TOTALS |
|---|--|-------------|-------------------------|-----------------|
| N | RISK CORRIDOR | | | |
| N | 100 REVENUE | | | |
| N | 101 Stop/Loss Insurance | | | - |
| N | 102 Medicaid ISF for PIHP Share Risk Corridor | - | | |
| N | 103 MDHHS for MDHHS Share of Medicaid Risk Corridor | | | - |
| N | 104 Restricted Fund balance for PIHP Share Risk Corridor | _ | | |
| N | 190 TOTAL REVENUE | - | - | _ |
| N | 300 Redirected Funds (To) From | | | |
| N | 301 (TO) Medicaid Services - PIHP Share - A333 (PIHP use only) | _ | | |
| N | 301.1 (TO) Healthy Michigan - PIHP Share - Al333 (PIHP use only) | - | | |
| N | 301.2 (TO) Restricted Fund balance for PIHP Share - A335 & Al335 (PIHP use only) | _ | | |
| N | 302 (TO) Medicaid Services - MDHHS Share - A334 (PIHP use only) | _ | | |
| N | 302.1 (TO) Healthy Michigan - MDHHS Share - Al334 (PIHP use only) | _ | | |
| N | 303 (TO) General Fund - B332 | - | - | - |
| N | 390 Total Redirected Funds | - | - | - |
| N | 400 BALANCE RISK CORRIDOR (must = 0) | - | - | - |
| | | | | |
| | | | | · |
| 0 | ACTIVITY NOT OTHERWISE REPORTED | | | |
| 0 | 100 REVENUE | | | |
| 0 | 101 Other Revenue (describe): | (355,595) |) | (355,595) |
| 0 | 102 Other Revenue (describe): | 1,825,172 | | 1,825,172 |
| 0 | 103 Other Revenue (describe): | | | - |
| 0 | 190 TOTAL REVENUE | 1,469,577 | - | 1,469,577 |
| 0 | 200 EXPENDITURE | | | |
| 0 | 201 Other Expenditure (describe): | 55,716 | | 55,716 |
| 0 | 202 Other Expenditure (describe): | 2,693,811 | | 2,693,811 |
| 0 | 203 Other Expenditure (describe): | | | - |
| 0 | 290 TOTAL EXPENDITURE | 2,749,527 | - | 2,749,527 |
| 0 | 295 NET ACTIVITY NOT OTHERWISE REPORTED SURPLUS (DEFICIT) | (1,279,950) | - | (1,279,950) |
| 0 | 300 Redirected Funds (To) From | | | |
| 0 | 302 FROM Local Funds - M313 | | | - |
| 0 | 390 Total Redirected Funds | - | - | - |
| 0 | 400 BALANCE ACTIVITY NOT OTHERWISE REPORTED | (1,279,950) | - | (1,279,950) |
| | | | | |
| | GRAND TOTALS | | | |
| P | 190 GRAND TOTAL REVENUE | 167.525.577 | | 167 505 577 |
| P | 190 GRAND TOTAL REVENUE 290 GRAND TOTAL EXPENDITURE | | - | 167,525,577 |
| P | | 168,901,730 | - | 168,901,730 |
| Р | 390 GRAND TOTAL REDIRECTED FUNDS (must = 0) | - | - | - |
| Р | 400 NET INCREASE (DECREASE) | (1,376,153) | - | (1,376,153) |
| | | | | |
| | | | | |

| _ | |
|---|---|
| Q | REMARKS |
| Q | This section has been provided for the CMHSP to provide narrative descriptions as requested in the FSR instructions or where additional narrative would be meaningful to the CMHSP / MDHHS. |
| Q | |
| Q | |
| Q | |
| Q | |
| Q | |
| Q | |
| Q | |
| Q | |
| Q | |
| Q | |

Examined Financial Status Report - All Non-Medicaid Supplemental

| Н | MDHHS E | ARNED CONTRACTS | | | | | | Ī |
|---|-----------------|--|-----------------|---|---------|--------------|---------|----------|
| | Grant | | | | | | | |
| н | Program Code | Grant Program Title | Project Code | Project Title | REVENUE | EXPENDITURES | BALANCE | |
| Н | CBH | Comprehensive Services for Behavioral Health | ABHS | Asian Behavioral Health Services | | | | Must = 0 |
| Н | СВН | Comprehensive Services for Behavioral Health | BCDP | Branch County Diversion Project | | | | Must = 0 |
| Н | CBH | Comprehensive Services for Behavioral Health | BHC | Behavioral Health Consultant | | | | Must = 0 |
| Н | CBH | Comprehensive Services for Behavioral Health | BHSNA | Behavioral Health Services for Native Americans | | | | Must = 0 |
| Н | CBH | Comprehensive Services for Behavioral Health | BHSVV | Behavioral Health Services for Vietnam Veterans | | | | Must = 0 |
| Н | CBH | Comprehensive Services for Behavioral Health | CG | Community Grant | | | | Must = 0 |
| Н | CBH | Comprehensive Services for Behavioral Health | CLUB | Clubhouse Engagement | | | - | Must = 0 |
| Н | CBH | Comprehensive Services for Behavioral Health | CRIM | Criminal Justice | | | - | Must = 0 |
| Н | CBH | Comprehensive Services for Behavioral Health | CRMGT | Care Management | | | - | Must = 0 |
| Н | CBH | Comprehensive Services for Behavioral Health | CSC | Child System of Care | | | - | Must = 0 |
| Н | CBH | Comprehensive Services for Behavioral Health | DROP** | | | | - | Must = 0 |
| Н | CBH | Comprehensive Services for Behavioral Health | DROP** | | | | - | Must = 0 |
| Н | CBH | Comprehensive Services for Behavioral Health | DROP** | | | | | Must = 0 |
| Н | CBH | Comprehensive Services for Behavioral Health | FIT | Fit Together | | | - | Must = 0 |
| Н | CBH | Comprehensive Services for Behavioral Health | GRT | Gambling Residential Treatment | | | | Must = 0 |
| Н | CBH | Comprehensive Services for Behavioral Health | HBHS | Hispanic Behavioral Health Services | | | | Must = 0 |
| Н | CBH | Comprehensive Services for Behavioral Health | IHC | Continuation and Expansion of Integrated Healthcare for CMHCM | | | | Must = 0 |
| Н | CBH | Comprehensive Services for Behavioral Health | IMH | Health Innovation in Manistee and Benzie Counties | | | | Must = 0 |
| Н | CBH | Comprehensive Services for Behavioral Health | JLDV | Jail Diversion | | | | Must = 0 |
| Н | CBH | Comprehensive Services for Behavioral Health | LSHP | Lead Safe Home Program Medicaid Outreach Project | 449,756 | 449,756 | - | Must = 0 |
| Н | CBH | Comprehensive Services for Behavioral Health | MGDPP | Michigan Gambling Disorder Prevention Project | | | | Must = 0 |
| Н | CBH | Comprehensive Services for Behavioral Health | MHAJJ | Mental Health Access and Juvenile Justice Diversion | | | - | Must = 0 |
| Н | CBH | Comprehensive Services for Behavioral Health | MHFA | Mental Health First Aid | | | - | Must = 0 |
| Н | CBH | Comprehensive Services for Behavioral Health | MHJJSE | Mental Health and Juvenile Justice Screening Expansion | 69,004 | 69,004 | - | Must = 0 |
| Н | CBH | Comprehensive Services for Behavioral Health | MHJJSP | Mental Health Juvenile Justice Screening Project | | | - | Must = 0 |
| Н | CBH | Comprehensive Services for Behavioral Health | MHTC | 58th District Mental Health Court Expansion | | | - | Must = 0 |
| Н | CBH | Comprehensive Services for Behavioral Health | MICHT | Michigan Healthy Transitions | | | - | Must = 0 |
| Н | CBH | Comprehensive Services for Behavioral Health | MSOR | Michigan State Opioid Response | | | - | Must = 0 |

| Н | MDHHS E | ARNED CONTRACTS | | | | | | - |
|---|--------------------------|--|-----------------|--|-----------|--------------|---------|----------|
| н | Grant Program Code | Grant Program Title | Project Code | Project Title | REVENUE | EXPENDITURES | BALANCE | |
| Н | CBH | Comprehensive Services for Behavioral Health | MYTIE | Michigan Youth Treatment Improvement & Enhancement PIHP | | | • | Must = 0 |
| Н | CBH | Comprehensive Services for Behavioral Health | NCC | Enhanced Nutrition Care Coordination and Medical Culinary Ed Prgms | | | • | Must = 0 |
| Н | CBH | Comprehensive Services for Behavioral Health | OBRA | Pre-Admission Screening Annual Resident Reviews | 439,325 | 439,325 | - | Must = 0 |
| Н | CBH | Comprehensive Services for Behavioral Health | OHHI | Opioid Health Home Implementation | | | - | Must = 0 |
| Н | CBH | Comprehensive Services for Behavioral Health | OHHSO | Opioid Health Home Service Optimization | | | | Must = 0 |
| Н | CBH | Comprehensive Services for Behavioral Health | PA2 | Prevention | | | - | Must = 0 |
| Н | CBH | Comprehensive Services for Behavioral Health | PCPCP | Psychiatric Consultantion to Primary Care Practices | | | - | Must = 0 |
| Н | CBH | Comprehensive Services for Behavioral Health | PDTOB | Peer Driven Tobacco Cessation | | | - | Must = 0 |
| Н | CBH | Comprehensive Services for Behavioral Health | PFS | Partnership for Success | | | | Must = 0 |
| Н | CBH | Comprehensive Services for Behavioral Health | PIPBHC | Promoting Integration of Primary and Behavioral Health Care | | | - | Must = 0 |
| Н | CBH | Comprehensive Services for Behavioral Health | PRTS | PMTO Regional Training and Support | | | - | Must = 0 |
| Н | CBH | Comprehensive Services for Behavioral Health | RCVC | Recovery Conference | | | - | Must = 0 |
| Н | CBH | Comprehensive Services for Behavioral Health | RPTS | Regional PMTO Training Support | | | - | Must = 0 |
| Н | CBH | Comprehensive Services for Behavioral Health | RT | Rural Transportation | | | - | Must = 0 |
| Н | CBH | Comprehensive Services for Behavioral Health | RTTSE | Infant and Early Childhood Mental Health Consultation. | 66,394 | 66,394 | - | Must = 0 |
| Н | CBH | Comprehensive Services for Behavioral Health | SDA | State Disability Assistance | | | - | Must = 0 |
| Н | CBH | Comprehensive Services for Behavioral Health | SFEP | First Episode Psychosis | | | - | Must = 0 |
| Н | CBH | Comprehensive Services for Behavioral Health | SORAPF | State Opioid Response-Opioid Abuse Prevention Fund | | | - | Must = 0 |
| Н | CBH | Comprehensive Services for Behavioral Health | SORS | State Opioid Response Supplemental | | | - | Must = 0 |
| Н | CBH | Comprehensive Services for Behavioral Health | SPTTA | Statewide PMTO Training and TA | | | - | Must = 0 |
| Н | CBH | Comprehensive Services for Behavioral Health | STR | State Targeted Response | | | - | Must = 0 |
| Н | CBH | Comprehensive Services for Behavioral Health | SUDADM | Substance Use Disorder - Administration (ADM) | | | - | Must = 0 |
| Н | CBH | Comprehensive Services for Behavioral Health | SUDT | Substance Use Disorder Services - Tobacco | | | - | Must = 0 |
| Н | CBH | Comprehensive Services for Behavioral Health | TBRS | Technology-Based Recovery Support | | | | Must = 0 |
| Н | CBH | Comprehensive Services for Behavioral Health | TCR | Transportation to Crisis Residential | | | | Must = 0 |
| Н | CBH | Comprehensive Services for Behavioral Health | TFCCT | Trauma Focused CBT Coordination & Training | | | | Must = 0 |
| Н | CBH | Comprehensive Services for Behavioral Health | TFCO | Treatment Foster Care Oregon | | | | Must = 0 |
| Н | CBH | Comprehensive Services for Behavioral Health | VET* | | | | • | Must = 0 |
| Н | CBH | Comprehensive Services for Behavioral Health | WSS | Substance Use Disorder Services - Womens' Specialty Services | | | - | Must = 0 |
| Н | SUBTO | TAL Comprehensive Services for Behavioral Health | | | 1,024,479 | 1,024,479 | - | Must = 0 |

| Н | MDHHS EA | ARNED CONTRACTS | | | | | | Ī |
|---|--------------------------|--|-----------------|--|-----------|--------------|---------|---------------|
| Н | Grant Program Code | Grant Program Title | Project Code | Project Title | REVENUE | EXPENDITURES | BALANCE | |
| Н | HHS | Housing and Homeless Services | PSH | Permanent Supportive Housing Dedicated Plus | | | | Must = 0 |
| Н | HHS | Housing and Homeless Services | RRP | Consolidated Rapid Re-Housing | | | | Must = 0 |
| Н | HHS | Housing and Homeless Services | SH | Permanent Supportive Housing Statewide Leasing | | | | Must = 0 |
| Н | SUBTO | FAL Housing and Homeless Services | | | - | - | | Must = 0 |
| Н | JJDPP | Pilot Programs for Juvenile Justice Diversion | JJDPP | Pilot Programs for Juvenile Justice Diversion | | | | Must = 0 |
| Н | SUBTO | TAL Pilot Programs for Juvenile Justice Diversion | | | - | - | | Must = 0 |
| Н | MHDC | Mental Health Diversion Council Pilot Program | MHDC | Mental Health Diversion Council Pilot Program | | | | Must = 0 |
| Н | MHDCS | Mental Health Diversion Council Special Initiatives | MHDCS | Mental Health Diversion Council Special Initiatives | | | | Must = 0 |
| Н | SUBTO | FAL Mental Health Diversion Council | | | - | - | | Must = 0 |
| Н | PATH | Projects for Assistance in Transition from Homelessness | PATH | Projects for Assistance in Transition from Homelessness | | | | Must = 0 |
| Н | SUBTO | TAL Projects for Assistance in Transition from Homelessness | | | • | - | | Must = 0 |
| Н | RPC | Regional Perinatal Collaborative | RPC | Regional Perinatal Collaborative | | | | Must = 0 |
| Н | SUBTO | FAL Regional Perinatal Collaborative | | | - | - | | Must = 0 |
| Н | SAMHC | Substance Abuse & Mental Health COVID-19 Grant Program | SAMHC | Substance Abuse & Mental Health COVID-19 Grant Program | 104,777 | 104,777 | | Must = 0 |
| Н | SUBTO | FAL Substance Abuse & Mental Health COVID-19 Grant Program | | | 104,777 | 104,777 | | Must = 0 |
| Н | CVCMH | Coronavirus (COVID-2019) Community Mental Health Support Program | CVCMH | Coronavirus (COVID-2019) Community Mental Health Support Program | 206,292 | 206,292 | | Cannot be < 0 |
| Н | SUBTO | TAL Coronavirus (COVID-2019) Community Mental Health Support Pro | ogram | | 206,292 | 206,292 | | Cannot be < 0 |
| Н | | Other MDHHS Earned Contracts (describe): | | | 6,486 | 6,486 | | Must = 0 |
| Н | | Other MDHHS Earned Contracts (describe): | | | | | | Must = 0 |
| Н | SUBTO | FAL Other MDHHS Earned Contracts | | | 6,486 | 6,486 | | Must = 0 |
| Н | BALANCE | MDHHS EARNED CONTRACTS (cannot be < 0) | | | 1,342,034 | 1,342,034 | | Cannot be < 0 |

| Q | REMARKS |
|-------|---|
| Q | This section has been provided for the CMHSP to provide narrative descriptions as requested in the FSR instructions or where additional narrative would be meaningful to the CMHSP / MDHHS. |
| Q | |
| Q | |
| 99999 | |
| Q | |
| Q | |
| | |
| Q | |

Examined Financial Status Report - All Non-Medicaid Direct Care Wage - Supplemental

Examined Financial Status Report - All Non-Medicaid Direct Care Wage - Supplemental For the Year Ended September 30, 2020

| | | | Fiscal period | Fiscal period | Fiscal period | |
|---|-----|---|----------------|----------------|-----------------|-------------|
| ı | | | 4/1/20-6/30/20 | 7/1/20-9/30/20 | 10/1/19-9/30/20 | Total |
| I | | PIHP to AFFILIATE MEDICAID SERVICES CONTRACTS - CMHSP USE ONLY | | | | |
| | 201 | Expenditure - Medicaid | | | 138,647,267 | 138,647,267 |
| Ι | 201 | Expenditure - Medicaid Direct Care Wage | 1,383,516 | 1,450,529 | | 2,834,045 |
| Ι | 201 | SUBTOTAL Medicaid Expenditures (incl Direct Care Wage) | 1,383,516 | 1,450,529 | 138,647,267 | 141,481,312 |
| Ι | 202 | | | | 12,722,419 | 12,722,419 |
| Ι | 202 | Expenditure - Healthy Michigan Plan Direct Care Wage | 88,309 | 91,728 | | 180,037 |
| Ι | 202 | SUBTOTAL Healthy Michigan Plan Expenditures (incl Direct Care Wage) | 88,309 | 91,728 | 12,722,419 | 12,902,456 |
| I | 203 | Expenditure - MI Health Link | | | | - |
| I | 203 | Expenditure - MI Health Link Direct Care Wage | | | | - |
| I | 203 | SUBTOTAL MI Health Link Expenditures (incl Direct Care Wage) | - | - | - | - |
| I | 290 | TOTAL EXPENDITURE | 1,471,825 | 1,542,257 | 151,369,686 | 154,383,768 |

| | REMARKS | | |
|--|--|---------------|--|
| | Remarks may be added about any entry or activity on the report for which additional information ma | ay be useful. | |
| | Total Medicaid Direct Care Wage (Medicaid DCW - I. 201 + MI Health Link DCW - I. 203) | 2,834,045 | |
| | | | |
| | | | |
| | | | |
| | | | |
| | | | |
| | | | |
| | | | |
| | | | |
| | | | |

Examined Contract Reconciliation and Cash Settlement - General Fund

Examined Contract Reconciliation and Cash Settlement - General Fund For the Year Ended September 30, 2020

| 1. | General Fund Services - Available Resources | Funding Resources |
|----|--|-------------------|
| a. | CMH Operations (FSR B 101) | 3,877,163 |
| b. | Intentionally left blank | |
| C. | Intentionally left blank | |
| d. | Sub-Total General Fund Contract Authorization | \$ 3,877,163 |
| e. | 1st & 3rd Party Collections (FSR B 121 + B 122) | - |
| f. | Prior Year GF Carry-Forward (FSR B 123) | 91,101 |
| g. | Intentionally left blank | |
| h. | Redirected CMHSP to CMHSP Contracts (FSR B 313) | - |
| i. | Redirected Non-MDHHS Earned Contracts (FSR B 314) | - |
| j. | Sub-Total Other General Fund Resources | \$ 91,101 |
| k. | Local 10% Associated to 90/10 Services (FSR M 201) | 584,180 |
| I. | Local 10% Match Cap Adjustment (FSR M 203) | - |
| m. | Sub-Total Local 10% Associated to 90/10 Services | \$ 584,180 |
| | | |
| n. | Total General Fund Services - Resources | \$ 4,552,444 |

| 3. | Summary of Resources / Expenditures | Amount |
|----|--|----------------|
| a. | Total General Fund Services - Resources | 4,552,444 |
| b. | Total General Fund Services - Expenditures | 5,935,671 |
| C. | Sub-Total General Fund Services Surplus (Deficit) | \$ (1,383,227) |
| d. | Less: Forced Lapse to MDHHS (GF work sheet 5 d column F) | - |
| e. | Net General Fund Services Surplus (Deficit) | \$ (1,383,227) |

| 4. | Disposition: | Amount |
|----|--|--------|
| a. | Surplus | |
| b. | Transfer to Fund Balance - GF Carry-Forward Earned | - |
| C. | Lapse to MDHHS - Contract Settlement | - |
| d. | Total Disposition - Surplus | \$ - |

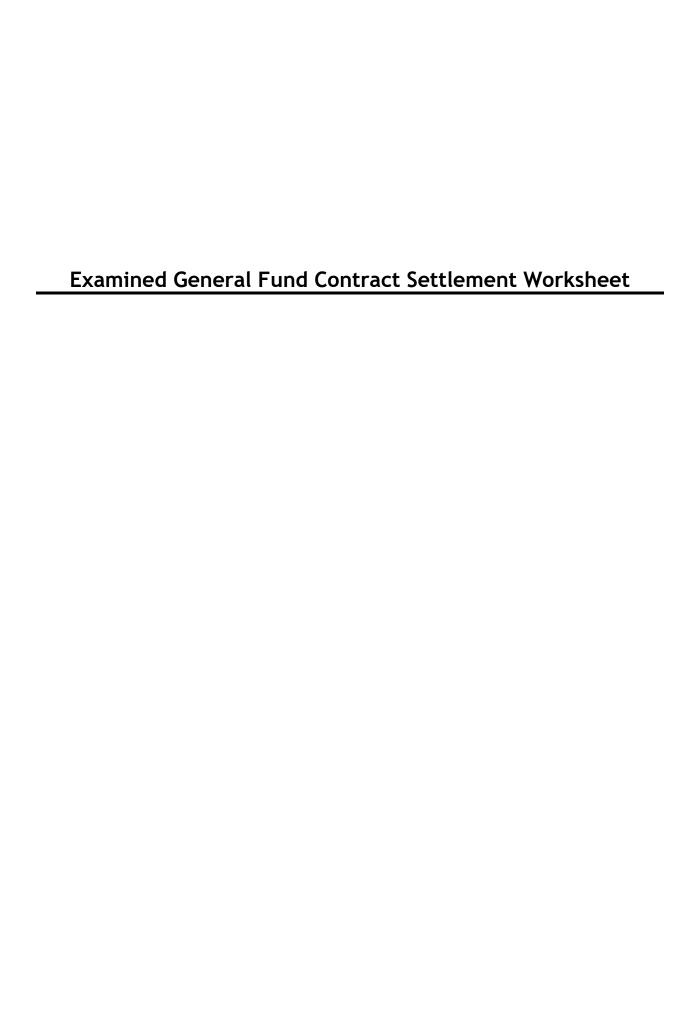
| e. | Deficit | |
|----|---|--------------|
| ₽. | Delicit | |
| f. | Redirected from Local (FSR B 331) | 1,383,227 |
| g. | Redirected from risk corridor (FSR B 332) | - |
| h. | Total Disposition - Deficit | \$ 1,383,227 |

| 5. | Cash Settlement: (Due MDHHS) / Due CMHSP | Amount |
|----|---|--------|
| a. | Forced Lapse to MDHHS | - |
| b. | Lapse to MDHHS - Contract Settlement | - |
| C. | Return of Prior Year General Fund Carry-Forward | |
| d. | Intentionally left blank | |
| e. | Contract Authorization - Late Amendment | - |
| f. | Intentionally left blank | |
| g. | Misc: (please explain) | |
| h. | Total Cash Settlement: (Due MDHHS) / Due CMHSP | \$ - |

| 2. | General Fund Services - Expenditures | 90/10 - Local Cap | Ex | penditures |
|----|---|-------------------------|----|------------|
| a. | 100% MDHHS Matchable Services (FSR B 201) | | | 5,600 |
| b. | 100% MDHHS Matchable Services - CMHSP Local Match Cap (FSR B 202) | | | - |
| C. | 90/10% MDHHS Matchable Services (FSR B 203 Column A) | 5,841,802 | | |
| d. | Local 10% Match Cap Adjustment (FSR M 203) | • | | 5,841,802 |
| e. | Intentionally left blank | | | |
| f. | Intentionally left blank | | | |
| g. | Sub-Total General Fund | Services - Expenditures | \$ | 5,847,402 |
| h. | GF Supplement for Unfunded Medicaid - (PIHP use only) (FSR B 301) | | | - |
| i. | GF Supplement for Unfunded Healthy Michigan - (PIHP use only) (FSR B 301. | 1) | | - |
| j. | Intentionally left blank | | | |
| k. | GF Supplement for Unfunded Opioid Health Home Services (PIHP use only) (FS | SR B 301.3) | | - |
| I. | GF Supplement for Unfunded Health Home Services (PIHP use only) (FSR B 30 | 1.4) | | - |
| m. | GF Supplement for Unfunded MI Health Link - (PIHP use only) (FSR B 301.5) | | | - |
| n. | GF Supplement for Unfunded Targeted Case Management (FSR B 304) | | | 88,269 |
| 0. | Intentionally left blank | | | |
| p. | Intentionally left blank | | | |
| q. | GF Supplement for Injectable Medications (FSR B 309) | | | - |
| r. | GF Supplement for PIHP to Affiliate Medicaid Services Contracts (FSR B 310) | | | - |
| S. | Intentionally left blank | | | |
| t. | GF Supplement for PIHP to Affiliate Opioid Health Home Services Contracts (FS | R B 310.2) | | - |
| u. | GF Supplement for PIHP to Affiliate Health Home Services Contracts (FSR B 31 | 0.3) | | - |
| ٧. | GF Supplement for PIHP to Affiliate MI Health Link Services Contracts (FSR B 31 | 10.4) | | - |
| W. | GF Supplement for CMHSP to CMHSP Contracts (FSR B 312) | • | | - |
| X. | Sub-Total General Fund Services Supplement - Expenditures | | \$ | 88,269 |
| | | | | |
| у. | Total General Fund Services - Expenditures | | \$ | 5,935,671 |

| 6. | General Fund MDHHS Commitment | |
|----|--|--------------|
| a. | MDHHS / CMHSP Contract Funded Expenditures | 3,877,163 |
| b. | Earned General Fund Carry-Forward | - |
| C. | Total MDHHS General Fund Commitment | \$ 3,877,163 |

| Settlem | | Forward |
|---------|------|---------|
| \$ | - \$ | |
| | | |
| \$ | - \$ | |
| | | |
| | | |
| | | |
| | \$ | \$ - \$ |



Examined General Fund Contract Settlement Worksheet For the Year Ended September 30, 2020

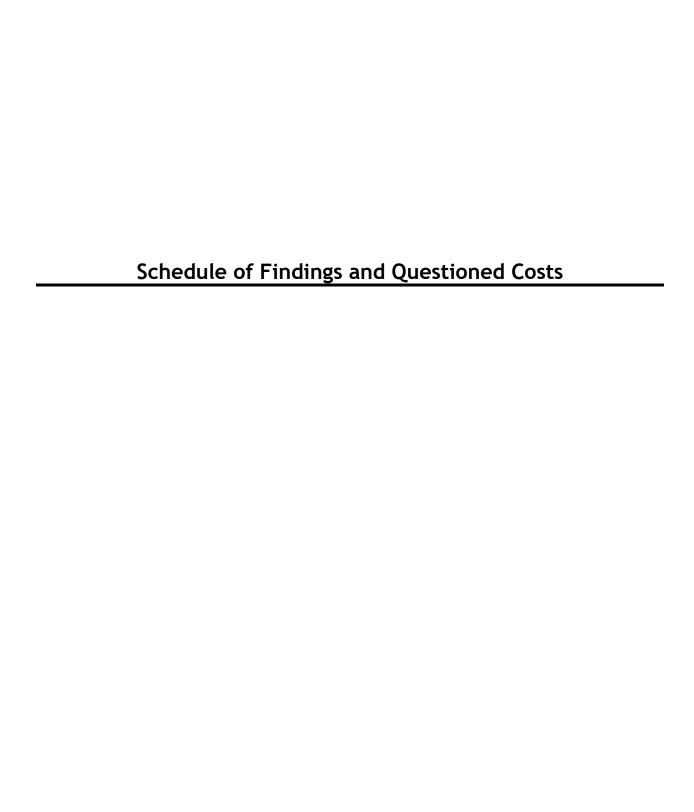
| | | | Cash Received | | | Amount Due |
|----|---|---------------|---------------|---------------------|--------------|----------------------|
| | | Contract | | After 9/30 | | CMHSP / (MDHHS) Cash |
| 1. | General Fund (Formula and Categorical Funding) | Authorization | Through 9/30 | Prior to Settlement | Total | Settlement |
| a. | CMH Operations | 3,877,163 | 3,877,163 | | 3,877,163 | - |
| C. | Total Current FY GF Authorization / Cash Received / Cash Settlement | \$ 3,877,163 | \$ 3,877,163 | \$ - | \$ 3,877,163 | \$ - |

| 2. | Current Year - General Fund Carry-Forward - Maximum | Contract Authorization | Maximum C/F | |
|----|---|---------------------------|-------------|--|
| a. | CMH Operations | 3,877,163 | | |
| b. | Total Current Year Maximum Carry-Forward | \$ 3,877,163 | \$ 193,858 | |

| 3. | Prior Year - General Fund Carry-Forward | FY | If balance of Prior Year GF Carry-Forward is not zero, balance must be explained |
|----|--|-------------|--|
| a. | Prior Year GF Carry-Forward Earned | | |
| b. | Prior Year GF Carry-Forward (FSR B 123) | 91,101 | |
| C. | Balance of Prior Year General Fund Carry-Forward | \$ (91,101) | |

| 4. | Categorical - Categories | Authorization | Expenditures | Lapse | Cost Above Authorizations |
|----|--------------------------------|---------------|--------------|-------|------------------------------|
| a. | Other Funding - Please explain | | | - | - |
| b. | Other Funding - Please explain | | | - | - |
| C. | Other Funding - Please explain | | | - | - |
| d. | Totals | \$ - | - | - | \$ - |

| 5. | Narrative: Both CRCS and Contract Settlement Worksheet |
|----|--|
| | |
| | |
| | |



Schedule of Findings and Questioned Costs Year Ended September 30, 2020

Section I - Summary of Accountant's Results

Medicaid Program

Type of accountant's report issued on compliance:

unmodified

Internal control over the Medicaid program:

Material weakness(es) identified?

no

Significant deficiency(ies) identified that are not considered to be material weakness(es)?

none reported

Material noncompliance with the provisions of laws, regulations or contracts noted?

no

Known fraud identified?

no

General Fund Program

Type of accountant's report issued on compliance:

unmodified

Internal control over the General Fund Program:

Material weakness(es) identified?

no

Significant deficiency(ies) identified that are not considered to be material weakness(es)?

none reported

Material noncompliance with the provisions of laws, regulations or

contracts noted?

no

Known fraud identified?

no

Section II - Findings and Questioned Costs

None for the year ended September 30, 2020.

Section III - Examination Adjustments

None for the year ended September 30, 2020.

Prior Year Findings and Questioned Costs

None reported for the year ended September 30, 2019.